Student Name

KEYBOARD EXAM

Instructions:

- Student will write first and last name on the top right of this paper
- Student will complete "Grand Staff Note Names" worksheet on their own with no study guides or assistance from others
- Student will perform scales and chord progressions for teacher
- Student will present this paper to teacher before playing scales/chord progressions

Keyboard 2 Students		
Pts earned	Max Pts	Activity
	50	Grand staff note names worksheet
	75	Scales: C major, G major, 2 octaves, ascending and descending, proper fingerings
	75	Chord Progressions: I-IV-I-V7-I in C major, G major
	300	TOTAL

Keyboard 3 Students		
Pts earned	Max Pts	Activity
	50	Grand staff note names worksheet
	75	Scales: C major, G major, D major, F major, 2 octaves, ascending and descending, proper fingerings
	75	Chord Progressions: I-IV-I-V7-I in C major, G major, D major, F major
	300	TOTAL

ABRSM Classical Piano Grade 1 Scales

C Major Scale (2 Octaves) Both Hands Separately



G Major Scale (2 Octaves) Both Hands Separately



D Major Scale (2 Octaves) Both Hands Separately



F Major Scales (2 Octaves) Both Hands Separately





A Minor Harmonic Scale (2 Octaves) Both Hands Separately





ABRSM Classical Piano Scales Gr1 Page 1 of 3 www.tilby.co.uk


Piano Basic Chord Progressions












Cheat Sheet



<u>Shortcut</u> **Bass Clef** Spaces: ACEG (<u>All Cows Eat Grass</u>)

Shortcut Treble Clef Lines: GBDFA (<u>Great Burritos Don't Fall Apart</u>) Lines: EGBDF (<u>Every Good Boy Deserves Fudge</u>) Spaces: FACE

0I 0 10 10 Db Ξi Gb Ab Eb Bŀ Db G R n

KEYBOARD WITH NOTE NAMES

NOTE & REST VALUES

